

STATE PROFILES

SY 2021-2022



NATIONAL NETWORK



Our Reach



The map reflects CIS programming for the 2021-2022 school year which includes 114 organizations (including state offices and licensed partners) in 25 states and the District of Columbia. Data from Arizona is not reported on individual profiles due to small sample size.

Students Served by School Type **Elementary School** 543,173 (1,312 elementary schools) Middle School 439,658 (779 middle schools) High School 617,025 (680 high schools) Other K-12 Combinations 169,925 (393 combined schools) 0 100K 200K 300K 400K 500K 600K 700K

of students

An additional 59,473 students were served by 26 other sites and 81 community-based sites.

Our Students

1,829,254 total students served

1,643,886

students receiving whole-school supports*

185,368 case-managed students

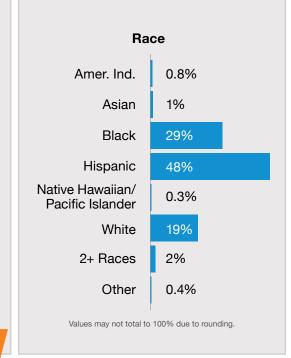
89%

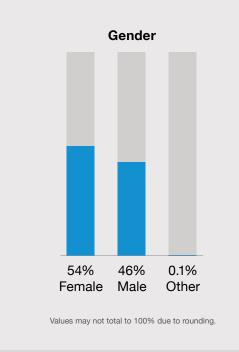
of case-managed students qualified for free or reduced-price lunch (FRPL)

*Students receiving whole-school supports are a subset of the total students served.

Our Results

Case-managed student outcomes







73% improved attendance



84% improved behavior



88% improved academics



97% were promoted (K–11)



95% graduated or received GED (grade 12)



LICENSED PARTNERS



Our Reach



The map reflects 3 licensed partners served during the 2021-2022 school year.

Elementary School (76 elementary schools) Middle School (31 middle schools) High School (34 high schools) Other K–12 Combinations (36 combined schools)

5,000

10.000

of students

15,000

25,000

20,000

Students Served by School Type

Our Students

66,361

total students served

60,995

students receiving whole-school supports*

5,366

case-managed students

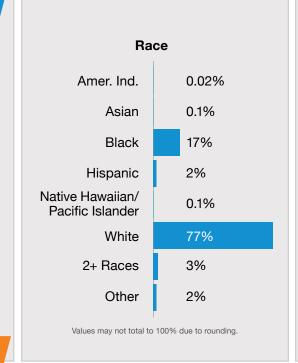
96%

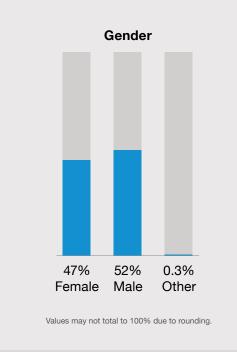
of case-managed students qualified for free or reduced-price lunch (FRPL)

*Students receiving whole-school supports are a subset of the total students served.

Our Results

Case-managed student outcomes







66% improved attendance



72% improved behavior



83% improved academics



0

94% were promoted (K–11)



88% graduated or received GED (grade 12)



99% stayed in school

CIS OF MID-AMERICA

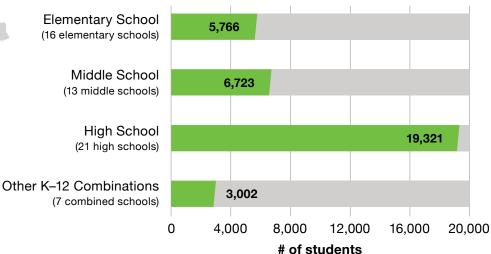


Our Reach



This map reflects one CIS organization serving students in four states during the 2021-2022 school year.

Students Served by School Type



Our Students

34,812

total students served

31,478

students receiving whole-school supports*

3,334

case-managed students

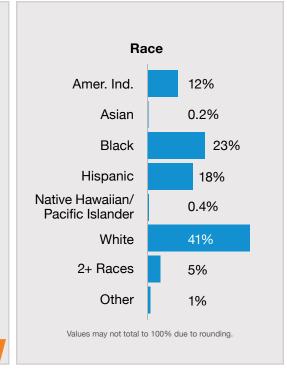
93%

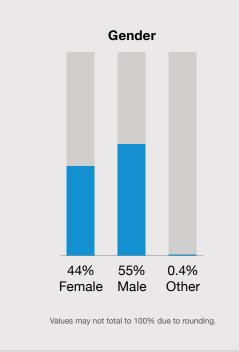
of case-managed students qualified for free or reduced-price lunch (FRPL)

*Students receiving whole-school supports are a subset of the total students served.



Case-managed student outcomes







73% improved attendance



86% improved behavior



improved academics



96% were promoted (K–11)



93% graduated or received GED (grade 12)



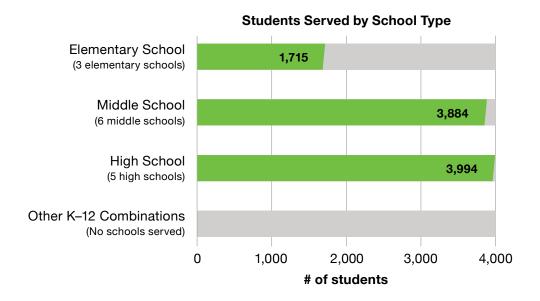
CALIFORNIA



Our Reach

Students served by one CIS organization in this state.





Our Students

9,593

total students served

8,722

students receiving whole-school supports*

871

case-managed students

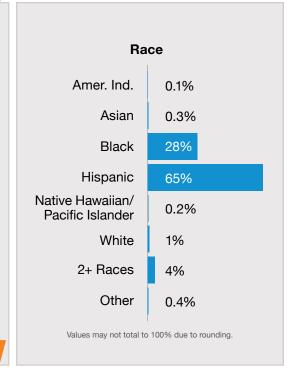
93%

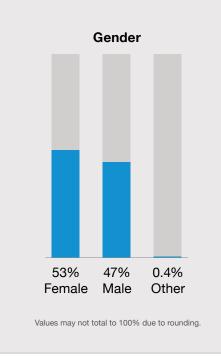
of case-managed students qualified for free or reduced-price lunch (FRPL)

*Students receiving whole-school supports are a subset of the total students served.



Case-managed student outcomes









N/A improved behavior



64% improved academics



95% were promoted (K–11)



100% graduated or received GED (grade 12)



>99% stayed in school

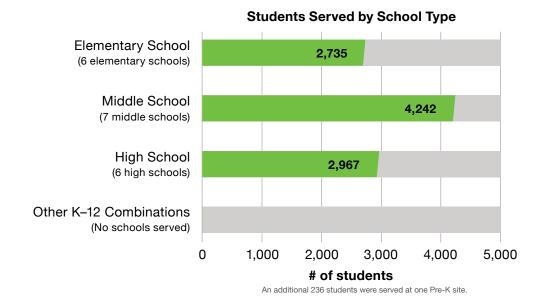
DELAWARE



Our Reach

Students served by one CIS organization in this state.





Our Students

10,180

total students served

9,118

students receiving whole-school supports*

1.062

case-managed students

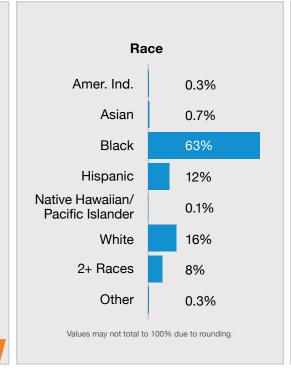
81%

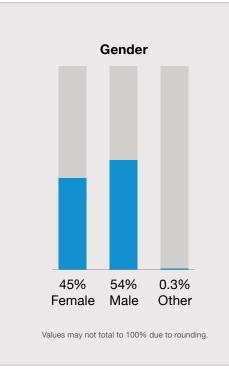
of case-managed students qualified for free or reduced-price lunch (FRPL)

*Students receiving whole-school supports are a subset of the total students served.



Case-managed student outcomes









90% improved behavior



84% improved academics



92% were promoted (K–11)



88% graduated or received GED (grade 12)



>99% stayed in school

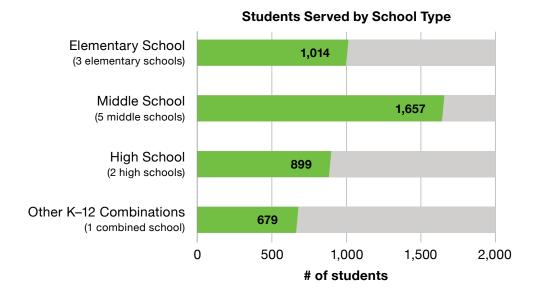
DISTRICT OF COLUMBIA



Our Reach

Students served by one CIS organization in Washington, D.C.





Our Students

4,249

total students served

3,882

students receiving whole-school supports*

367

case-managed students

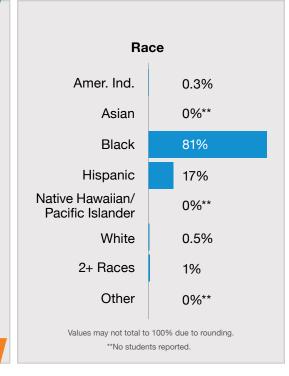
97%

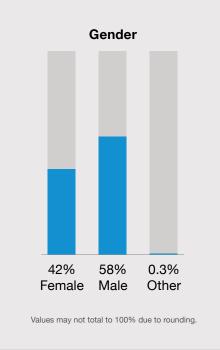
of case-managed students qualified for free or reduced-price lunch (FRPL)

*Students receiving whole-school supports are a subset of the total students served.

Our Results

Case-managed student outcomes









100% improved behavior



78% improved academics



96% were promoted (K–11)



100% graduated or received GED (grade 12)



>99% stayed in school

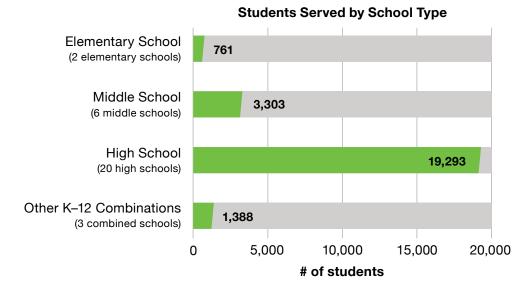
FLORIDA



Our Reach

Students served by three CIS organizations in this state.





Our Students

24,745 total students served

22,794

students receiving whole-school supports*

1,951

case-managed students

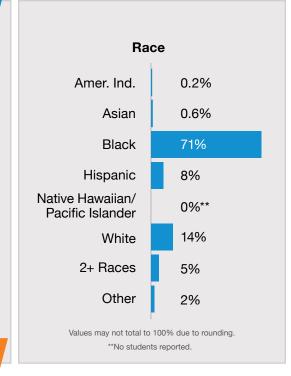
96%

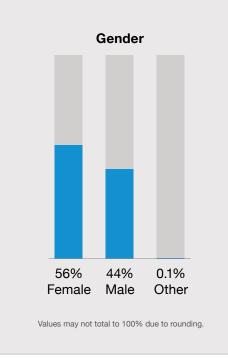
of case-managed students qualified for free or reduced-price lunch (FRPL)

*Students receiving whole-school supports are a subset of the total students served.



Case-managed student outcomes







68% improved attendance



92% improved behavior



78% improved academics



94% were promoted (K-11)



94% graduated or received GED (grade 12)



GEORGIA



Our Reach

Students served by 17 CIS organizations in this state.



Students Served by School Type **Elementary School** 31,192 (72 elementary schools) Middle School 34,914 (56 middle schools) High School 48,594 (59 high schools) Other K-12 Combinations 1,657 (6 combined schools) 0 10,000 20,000 30,000 40,000 50,000 # of students

An additional 1,162 students were served at ten community-based sites.

Our Students

117,519

total students served

110,587

students receiving whole-school supports*

6,932

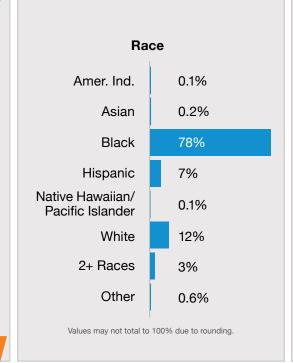
case-managed students

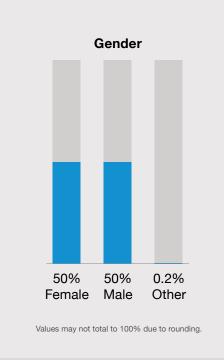
94%

of case-managed students qualified for free or reduced-price lunch (FRPL)

*Students receiving whole-school supports are a subset of the total students served.









74% improved attendance



75% improved behavior



86% improved academics



93% were promoted (K–11)



96% graduated or received GED (grade 12)



>99% stayed in school

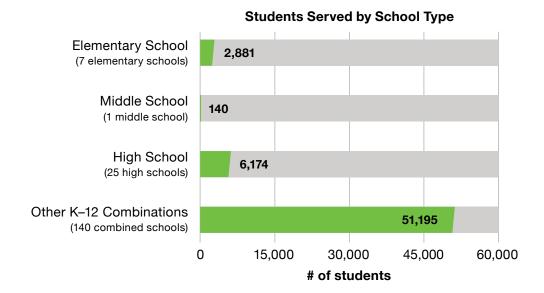
ILLINOIS



Our Reach

Students served by one CIS organization in this state.





Our Students

60,390 total students served

58,975

students receiving whole-school supports*

1,415

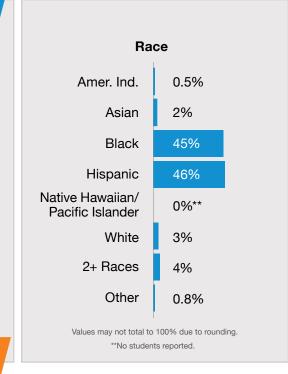
case-managed students

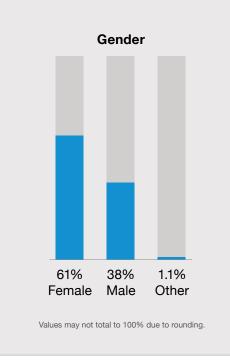
91%

of case-managed students qualified for free or reduced-price lunch (FRPL)

*Students receiving whole-school supports are a subset of the total students served.









78% improved attendance



94% improved behavior



93% improved academics



99% were promoted (K–11)



77% graduated or received GED (grade 12)



>99% stayed in school

INDIANA



Our Reach

Students served by three CIS organizations in this state.



Students Served by School Type **Elementary School** 14,499 (33 elementary schools) Middle School 6,947 (11 middle schools) High School 9,855 (9 high schools) Other K-12 Combinations 1,346 (3 combined schools) 0 5,000 10,000 15,000 # of students

Our Students

32,647

total students served

30,280

students receiving whole-school supports*

2,367

case-managed students

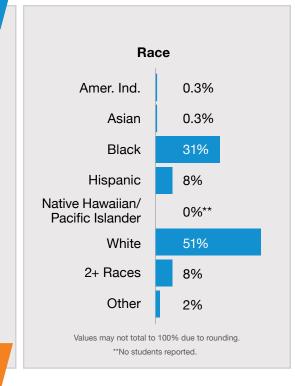
86%

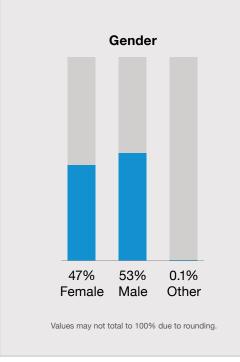
of case-managed students qualified for free or reduced-price lunch (FRPL)

*Students receiving whole-school supports are a subset of the total students served.



Case-managed student outcomes







73% improved attendance



87% improved behavior



86% improved academics



99% were promoted (K–11)



88% graduated or received GED (grade 12)



IOWA

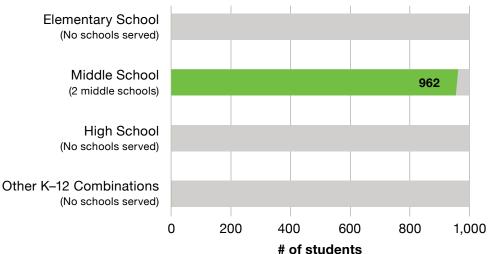


Our Reach



CIS of Mid-America serves students in three additional states (see Kansas, Missouri, and Oklahoma profiles).

Students Served by School Type



Our Students

962

total students served

853

students receiving whole-school supports*

109

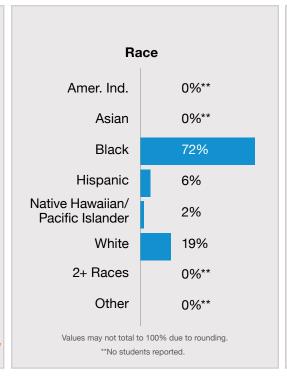
case-managed students

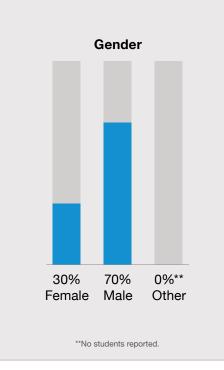
99%

of case-managed students qualified for free or reduced-price lunch (FRPL)

*Students receiving whole-school supports are a subset of the total students served.

Our Results





Case-managed student outcomes



improved attendance

**Fewer than 10 students

with a goal in this area.





improved academics



were promoted (K-11)



graduated or received GED (grade 12)



KANSAS



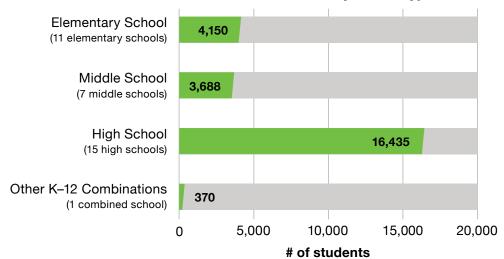
Our Reach

Students served by one CIS organization in this state.



One CIS organization is present in Kansas. CIS of Mid-America serves students in three additional states (see lowa, Missouri, and Oklahoma profiles).

Students Served by School Type



Our Students

24,643 total students served

Jiai Students serve

22,689

students receiving whole-school supports*

1,954

case-managed students

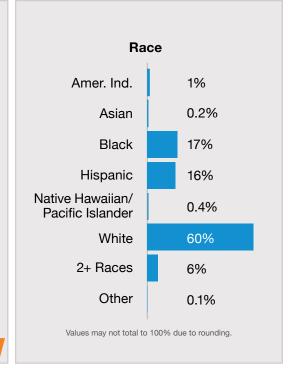
92%

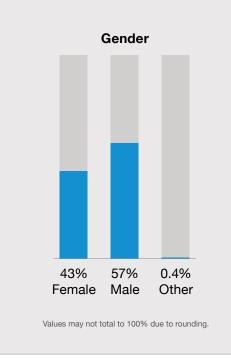
of case-managed students qualified for free or reduced-price lunch (FRPL)

*Students receiving whole-school supports are a subset of the total students served.



Case-managed student outcomes







76% improved attendance



85% improved behavior



80% improved academics



96% were promoted (K–11)



95% graduated or received GED (grade 12)



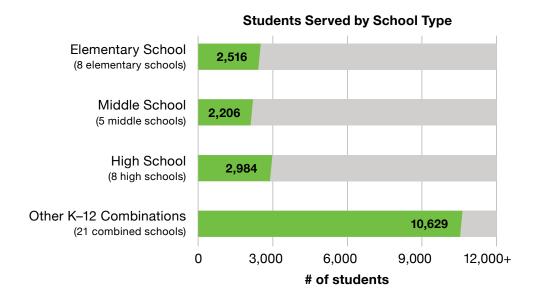
LOUISIANA



Our Reach

Students served by one CIS organization and one licensed partner in this state.





Our Students

18,335

total students served

15,651

students receiving whole-school supports*

2,684

case-managed students

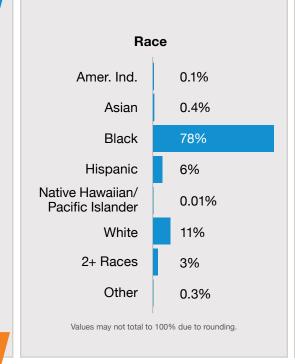
96%

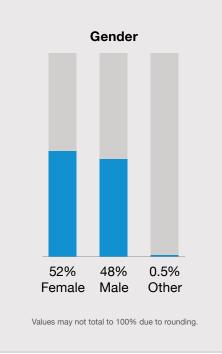
of case-managed students qualified for free or reduced-price lunch (FRPL)

*Students receiving whole-school supports are a subset of the total students served.



Case-managed student outcomes









74% improved behavior



82% improved academics



93% were promoted (K–11)



85% graduated or received GED (grade 12)



98% stayed in school

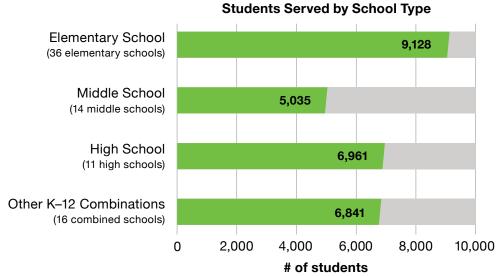
MICHIGAN



Our Reach

Students served by three CIS organizations in this state.





An additional 67 students were served by one community-based site.

Our Students

28,032

total students served

26,531

students receiving whole-school supports*

1,501

case-managed students

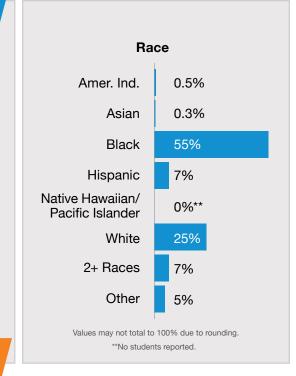
93%

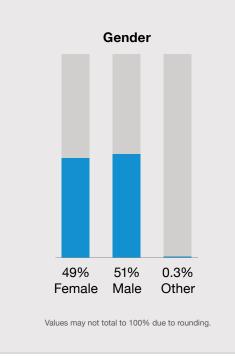
of case-managed students qualified for free or reduced-price lunch (FRPL)

*Students receiving whole-school supports are a subset of the total students served.



Case-managed student outcomes







71% improved attendance



78% improved behavior



improved academics



92% were promoted (K–11)



87% graduated or received GED (grade 12)



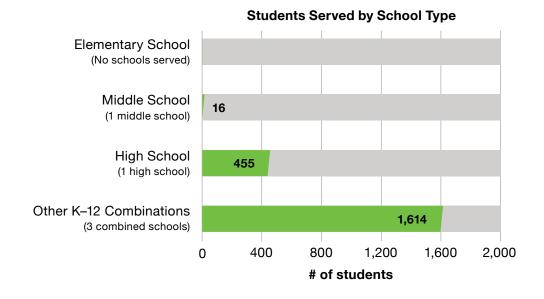
MINNESOTA



Our Reach

Students served by one CIS organization in this state.





Our Students

2,085

total students served

1,852

students receiving whole-school supports*

233

case-managed students

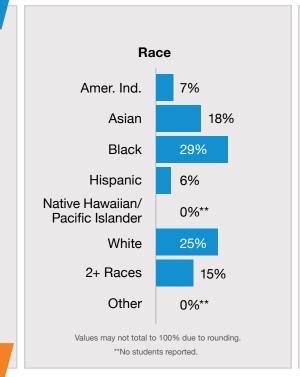
93%

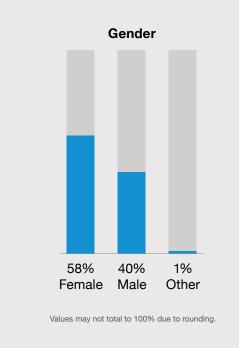
of case-managed students qualified for free or reduced-price lunch (FRPL)

*Students receiving whole-school supports are a subset of the total students served.



Case-managed student outcomes







83% improved attendance



100% improved behavior



94% improved academics



93% were promoted (K–11)



93% graduated or received GED (grade 12)



MISSOURI

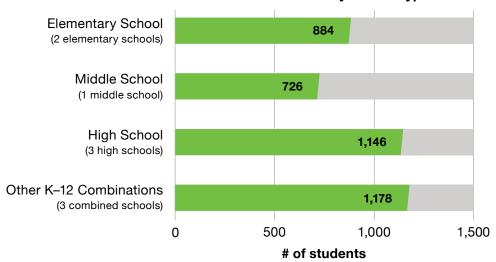


Our Reach



CIS of Mid-America serves students in three additional states (see Iowa, Kansas, and Oklahoma profiles).

Students Served by School Type



Our Students

3,934

total students served

3,379

students receiving whole-school supports*

555

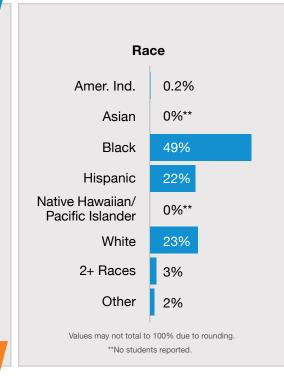
case-managed students

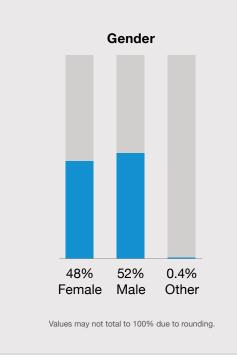
91%

of case-managed students qualified for free or reduced-price lunch (FRPL)

*Students receiving whole-school supports are a subset of the total students served.









75% improved attendance



80% improved behavior



improved academics



98% were promoted (K–11)



89% graduated or received GED (grade 12)



98% stayed in school

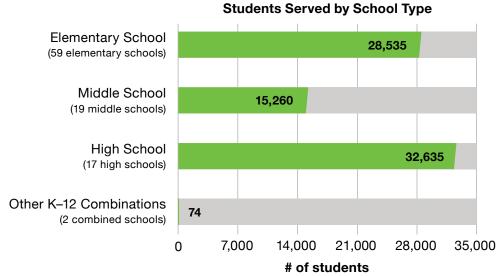
NEVADA



Our Reach

Students served by one CIS organization in this state.





An additional 84 students were served by one community-based site.

Our Students

76,588 total students served

71,805

students receiving whole-school supports*

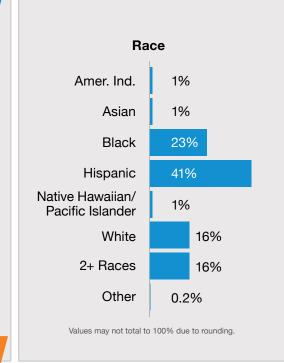
4,783 case-managed students

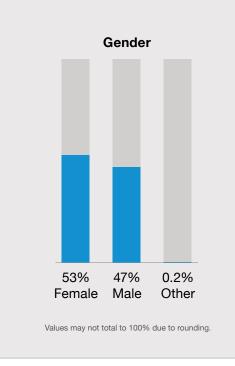
90%

of case-managed students qualified for free or reduced-price lunch (FRPL)

*Students receiving whole-school supports are a subset of the total students served.









70% improved attendance



83% improved behavior



80% improved academics



99% were promoted (K–11)



94% graduated or received GED (grade 12)



99% stayed in school

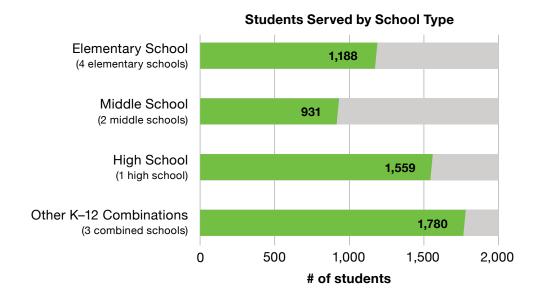
NEW MEXICO



Our Reach

Students served by one CIS organization in this state.





Our Students

5,458

total students served

4,974

students receiving whole-school supports*

484

case-managed students

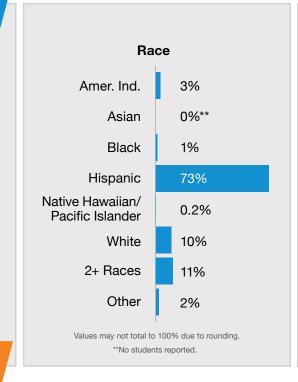
99%

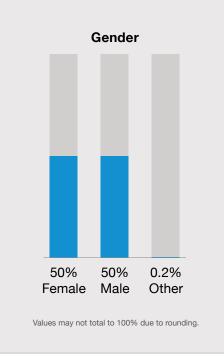
of case-managed students qualified for free or reduced-price lunch (FRPL)

*Students receiving whole-school supports are a subset of the total students served.



Case-managed student outcomes







78% improved attendance



82% improved behavior



58% improved academics



91% were promoted (K–11)



90% graduated or received GED (grade 12)



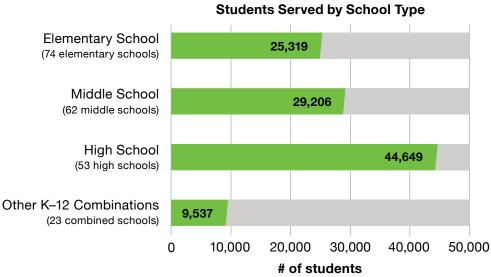
NORTH CAROLINA



Our Reach

Students served by 20 CIS organizations in this state.





An additional 425 students were served by ten community-based sites.

Our Students

109,136

total students served

99,481

students receiving whole-school supports*

9,655

case-managed students

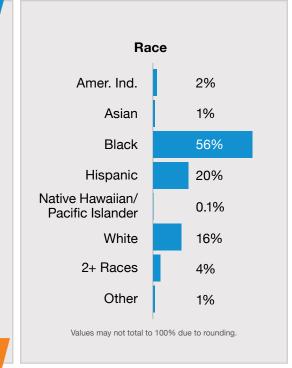
98%

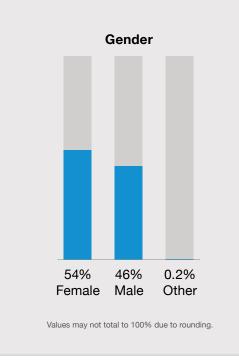
of case-managed students qualified for free or reduced-price lunch (FRPL)

*Students receiving whole-school supports are a subset of the total students served.



Case-managed student outcomes







79% improved attendance



86% improved behavior



improved academics



95% were promoted (K–11)



96% graduated or received GED (grade 12)



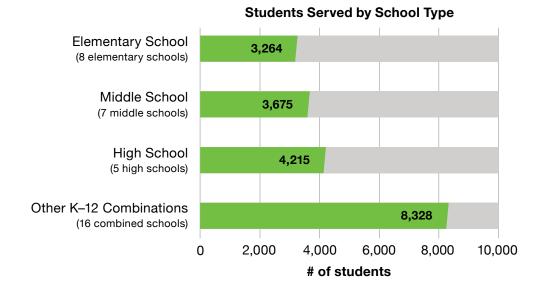
OHIO



Our Reach

Students served by one CIS organization in this state.





Our Students

19,482

total students served

17,973

students receiving whole-school supports*

1,509

case-managed students

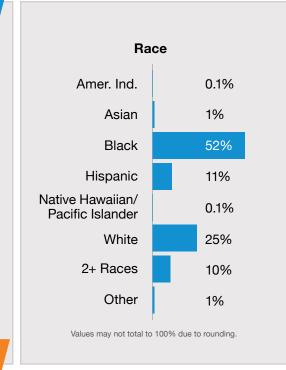
92%

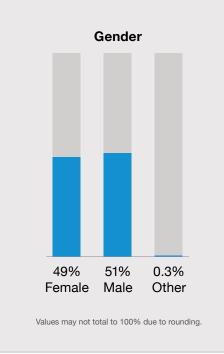
of case-managed students qualified for free or reduced-price lunch (FRPL)

*Students receiving whole-school supports are a subset of the total students served.



Case-managed student outcomes







75% improved attendance



79% improved behavior



78% improved academics



91% were promoted (K–11)



91% graduated or received GED (grade 12)



OKLAHOMA

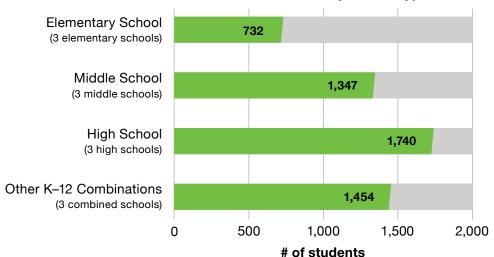


Our Reach



CIS of Mid-America serves students in three additional states (see Iowa, Kansas, and Missouri profiles).

Students Served by School Type



Our Students

5,273

total students served

4,557

students receiving whole-school supports*

716

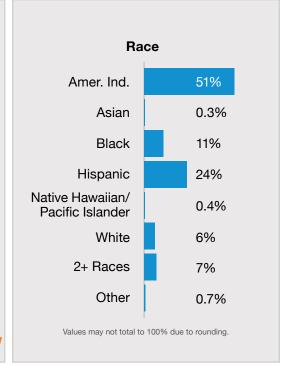
case-managed students

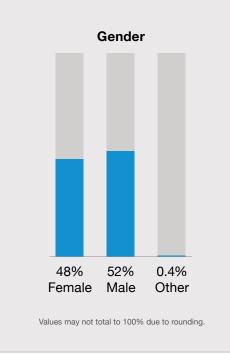
96%

of case-managed students qualified for free or reduced-price lunch (FRPL)

*Students receiving whole-school supports are a subset of the total students served.











improved attendance



improved behavior



improved academics



were promoted (K-11)



graduated or received GED (grade 12)




staved in school

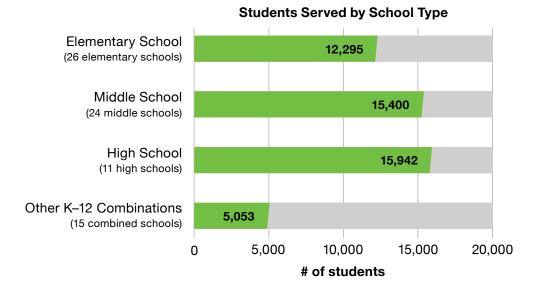
PENNSYLVANIA



Our Reach

Students served by three CIS organizations in this state.





Our Students

48,690

total students served

46,487

students receiving whole-school supports*

2,203

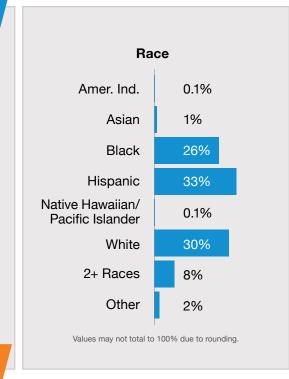
case-managed students

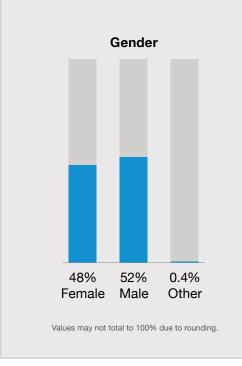
85%

of case-managed students qualified for free or reduced-price lunch (FRPL)

*Students receiving whole-school supports are a subset of the total students served.

Our Results







66% improved attendance



75% improved behavior



78% improved academics



91% were promoted (K–11)



86% graduated or received GED (grade 12)



>99% stayed in school

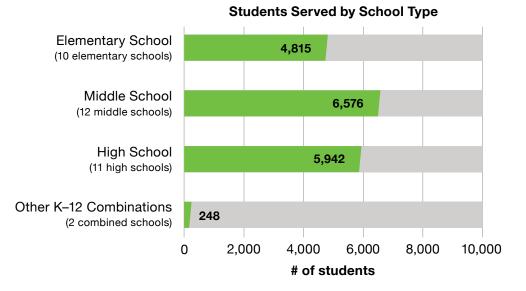
SOUTH CAROLINA



Our Reach

Students served by one CIS organization in this state.





Our Students

17,581

total students served

15,622

students receiving whole-school supports*

1.959

case-managed students

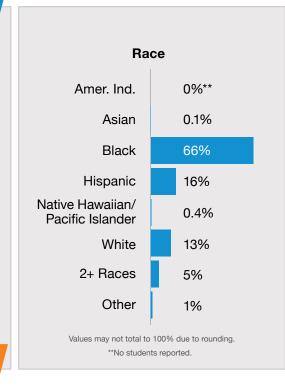
93%

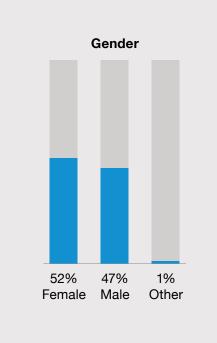
of case-managed students qualified for free or reduced-price lunch (FRPL)

*Students receiving whole-school supports are a subset of the total students served.



Case-managed student outcomes









85% improved behavior



89% improved academics



93% were promoted (K–11)



97% graduated or received GED (grade 12)



>99% stayed in school

TENNESSEE



Our Reach

Students served by two CIS organizations in this state.



Students Served by School Type **Elementary School** 6,563 (18 elementary schools) Middle School 3,277 (9 middle schools) High School 11,390 (26 high schools) Other K-12 Combinations 2,714 (7 combined schools) 3,000 6,000 9,000 0 12,000 # of students

An additional 42 students were served by three community-based sites.

Our Students

23,986

total students served

22,005

students receiving whole-school supports*

1,981

case-managed students

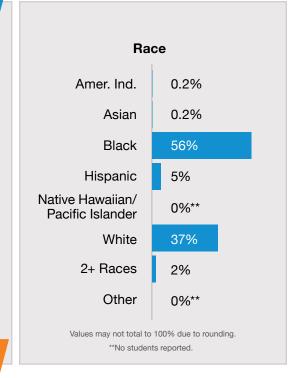
93%

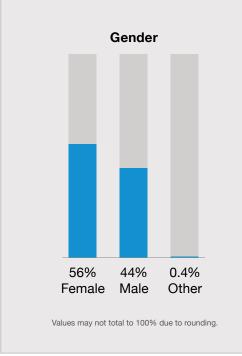
of case-managed students qualified for free or reduced-price lunch (FRPL)

*Students receiving whole-school supports are a subset of the total students served.

Our Results

Case-managed student outcomes







71% improved attendance



50% improved behavior



86% improved academics



93% were promoted (K–11)



95% graduated or received GED (grade 12)



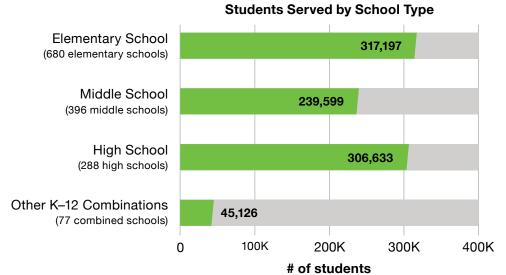
TEXAS



Our Reach

Students served by 29 CIS organizations in this state.





An additional 56,925 students were served by 24 Pre-K and Secondary sites, and 55 community-based sites.

Our Students

965,480

total students served

841,440

students receiving whole-school supports*

124.040

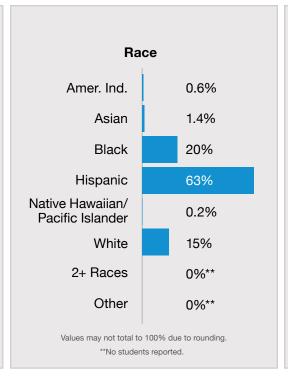
case-managed students

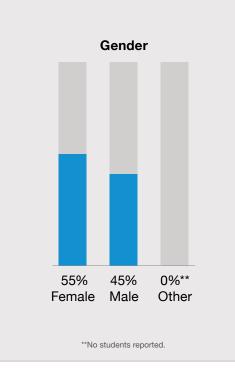
88%

of case-managed students qualified for free or reduced-price lunch (FRPL)

*Students receiving whole-school supports are a subset of the total students served.

Our Results







improved attendance



improved behavior



improved academics



were promoted (K-11)



graduated or received GED (grade 12)



staved in school

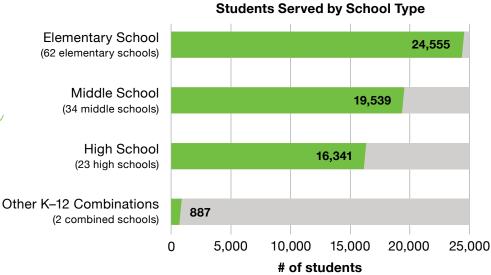
VIRGINIA



Our Reach

Students served by seven CIS organizations in this state.





An additional 332 students were served at one Pre-K site.

Our Students

61,654

total students served

55,828

students receiving whole-school supports*

5,826

case-managed students

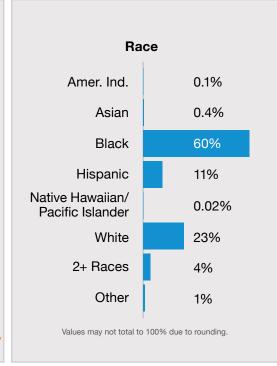
93%

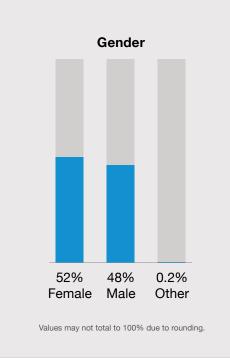
of case-managed students qualified for free or reduced-price lunch (FRPL)

*Students receiving whole-school supports are a subset of the total students served.



Case-managed student outcomes







67% improved attendance



94% improved behavior



improved academics



96% were promoted (K–11)



89% graduated or received GED (grade 12)



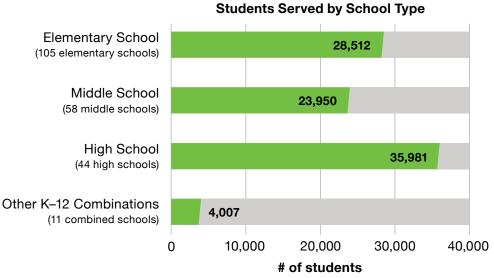
WASHINGTON



Our Reach

Students served by 12 CIS organizations in this state.





An additional 200 students were served by one community-based site.

Our Students

92,650

total students served

87,573

students receiving whole-school supports*

5,077

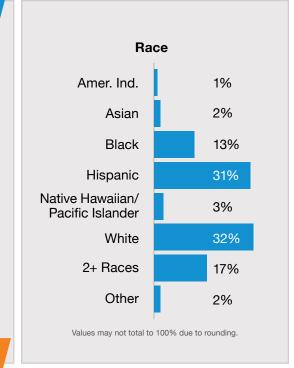
case-managed students

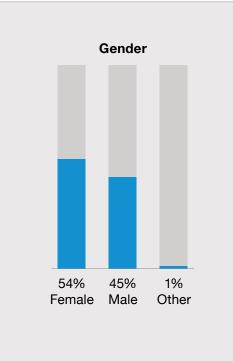
90%

of case-managed students qualified for free or reduced-price lunch (FRPL)

*Students receiving whole-school supports are a subset of the total students served.

Our Results







76% improved attendance



93% improved behavior



84% improved academics



98% were promoted (K–11)



83% graduated or received GED (grade 12)



99% stayed ir school

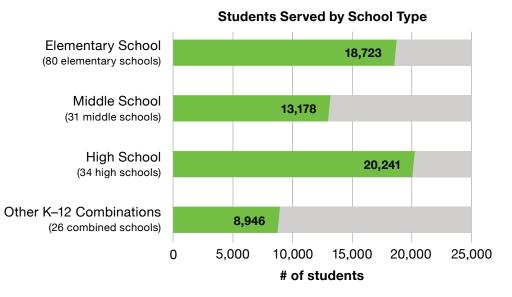
WEST VIRGINIA



Our Reach

Students served by one CIS organization and one licensed partner in this state.





Our Students

61,088

total students served

55,954

students receiving whole-school supports*

5,134

case-managed students

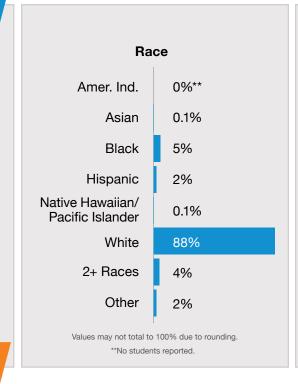
96%

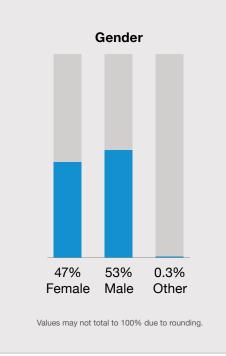
of case-managed students qualified for free or reduced-price lunch (FRPL)

*Students receiving whole-school supports are a subset of the total students served.



Case-managed student outcomes







68% improved attendance



76% improved behavior



82% improved academics



94% were promoted (K–11)



89% graduated or received GED (grade 12)



