





TABLE OF CONTENTS

- 2 Letter from the Chairman and President
- 5 Highlights and Accomplishments
- 10 Key Partnerships
- 12 Communities In Schools by the Numbers
- **14** Funding Sources
- 16 Fiscal Year 2013 Financial Snapshot
- 18 Fiscal Year 2013 Contributors
- 19 National Board of Directors
- 20 National Leadership Council
- 22 State Offices and Local Affiliates
- 25 A Message from the Founder, Bill Milliken

LETTER FROM THE CHAIRMAN & PRESIDENT

The past year has seen many important developments, both for Communities In Schools and for public education more broadly. As you'll learn throughout this report, it's been a wonderful year for growth, fundraising and the internal metrics that define our success.



We're proud to be part of a network that's making such a profound difference in millions of young lives, but we recognize there are limits to what any one organization can do. That's why we're encouraged to see more and more leaders taking a holistic view of the community's responsibility for ushering young people into adulthood.

For too long, schools have been seen as bearing full responsibility in this area. When students don't learn—when they drop out, go on welfare, turn to crime or otherwise fail to become productive members of society—this is often seen as a symptom of our "failing schools."

We certainly agree that schools must be held accountable for their results, but accountability doesn't begin and end at the classroom door. Even the best teacher can only do so much for a child who arrives at school sick, hungry, abused or otherwise unavailable for learning.

For more than 30 years, Communities In Schools has been identifying those kids, finding the supports they need to stay in school, and giving them a real chance at breaking the cycle of poverty. We see ourselves as signatories to America's social contract, helping to fulfill the promise of a brighter future for any young person who's willing to work hard and stay out of trouble.

"When entire communities take ownership of the dropout crisis—when it becomes about our kids rather than those kids—that's when we know the tide is turning."

Of all the developments over the past year, we're most encouraged to report that the Communities In Schools approach is gaining more and more traction. Elected officials, philanthropists, academics, school administrators, journalists—in every corner of society, we're seeing a greater recognition of the need to address education and poverty at the same time, in the same place. When entire communities take ownership of the dropout crisis—when it becomes about our kids rather than those kids that's when we know the tide is turning.

What is driving this fundamental shift? People change their minds based on evidence, and Communities In Schools is providing that evidence every day, all across our network. When 1.700 site coordinators and 42,000 volunteers can leverage \$191.3 million in community supports for 1.3 million at-risk kids, those are the numbers that get noticed. When 96 percent of

our case-managed seniors graduate from high school despite all the obstacles and hopelessness in their environment, that's the kind of success that changes hearts and minds.

Through the collective efforts of our network, Communities In Schools is driving a change that's much bigger than we are. We believe that every child in America deserves an equal chance—even the ones we can't reach directly. That's why we'll continue to grow from within while simultaneously seeking ways to share our model more broadly.

The future of public education is literally developing before our eyes. The general outlines are recognizable, but the details are still coming into focus. We're excited to see what the future holds, and we're grateful to you for taking the journey with us.



Photo by Barbara Kraft



Photo by William Waybourn



HIGHLIGHTS & **ACCOMPLISHMENTS**

At Communities In Schools, we're acutely aware of the trust our stakeholders have placed in us. Every day of the year, we strive to prove ourselves to donors, educators, parents and especially to the students we serve. We're a national leader in quantitative evaluation, but it takes more than statistics to judge the health of an organization.

Consider:


OUR NETWORK

- Expansion Network growth continued in the 2012-2013 school year as Communities In Schools of New Mexico opened its state office in Santa Fe. Our newest office was born when two local champions of public education, Bill and Georgia Carson, reached out to bring the Communities In Schools model to their existing nonprofit, Santa Fe for Students. With a firm foothold in Santa Fe public schools, state leaders are looking to expand in the coming months and years. In addition to New Mexico, Communities In Schools opened new affiliates in North Carolina and Virginia, where the organization is already deeply embedded.
- Policy Partnership A combined \$2.5 million in state grants over the next budget cycle proved the value of a Kansas pilot project designed to better integrate Communities In Schools' policy efforts at the state and national levels. With nearly 15,000

- new students receiving services as a result of the Kansas grants, the policy partnership initiative is slated for expansion in two additional states in 2014.
- Total Quality System During fiscal year 2013, 26 additional affiliates earned their TOS accreditation, bringing the total to 104. The Total Quality System is a set of program, business and site operation standards designed to establish a consistent baseline for organizational and operational quality throughout the network. The results of a five-year independent research study conducted by ICF International and a review of best practices in nonprofit management were used to inform the development of the standards. Accreditation provides further assurance that affiliates are following effective business practices and are serving students through fidelity to the comprehensive integrated student supports model. By July 2015, every Communities In Schools affiliate will be TQS accredited.

"The most important thing that Communities In Schools provides the community is that it brings us together around our young people."

-Bobby Hopewell, Mayor, Kalamazoo, Mich.



OUR PEOPLE

• Summer Institute – In August 2013, the
Communities In Schools national office, in
partnership with Communities In Schools of Texas,
convened nearly 600 site coordinators, program
directors and other site-level professionals in
Dallas to engage in peer-to-peer conversations
about a variety of topics including prevention
and intervention services; evaluation of impact;
partnership development and management; talent
management; affiliate leadership; and technology
use in the network. At the Summer Institute, sitelevel staff also received a preview of CIS University,
a one-stop shop for all learning needs. In an effort
to broaden learning initiatives, we created CIS
University as a stand-alone department focused

entirely on talent development for employees and volunteers. Developing a best-in-class training program and a pipeline of future leaders will help position Communities In Schools as a premier learning organization.

Communities In Schools of Wilmington, Delaware

Certification – In 2013, 399 site coordinators finished
the rigorous, 12-month Site Coordinator Certification
Program, while another 150 continued working toward
their certification credential. The program gives sitelevel staff the knowledge and skills to work even more
effectively, and recognizes their professionalism. To
date, there are nearly 900 graduates of the program
including site coordinators, program directors and
other Communities In Schools staff.

• Unsung Heroes Awards – This year saw the naming of five Unsung Heroes, our annual recognition for site coordinators who display an unwavering commitment to the students they serve while demonstrating core values of relationship building, coordination, accountability, persistence and equality. Additionally, Communities In Schools expanded the awards in 2013 to recognize local affiliates and individual schools for their exemplary work in making a difference each day. Together with the five Unsung Heroes, recipients of the Communities of Excellence Award and Schools of Excellence Award were invited to a recognition ceremony in Charlotte, N.C.

"Communities In Schools combines the best of what we know works—a caring adult and the effective use of metrics and evidence-based strategies—to drive positive, measurable outcomes for the students they serve."

-Beth Shiroishi, Vice President, Sustainability and Philanthropy, AT&T

OUR OUTREACH

- Media Notes An article on Communities In Schools' integrated student supports model was published in the summer 2013 issue of the *Stanford* Social Innovation Review. "Keeping Kids in School," appeared in the publication's "What Works" column. The award-winning magazine, published by the Stanford Center on Philanthropy and Civil Society at Stanford University, covers academic theory and practical ideas for achieving social change. Throughout the year, Communities In Schools President Dan Cardinali generated frequent buzz and intelligent debate with his Huffington Post blog offering commentary and fresh insights on social justice, education reform, the effects of poverty, the achievement gap and school partnerships.
- Spreading the Word Communities In Schools released a video, "Making a Difference," illustrating how we are changing the lives of at-risk kids by breaking down barriers that inhibit them from staying in school and achieving in life. Urging others to make a difference, we launched our Pledge to End the Dropout Crisis, a campaign that aims to educate more people about the dropout problem, while building a broader base of support for students and mobilizing pledge takers through calls to action as well as advocacy and volunteer opportunities. Soon after the Pledge was launched, we put the final touches on the pilot of *Change the Picture,* a major new branding campaign that will further our engagement efforts and is set to roll out nationally following an initial launch in three test markets.



- Advocacy Reauthorization of the Elementary and Secondary Education Act (ESEA) continued to be our top federal legislative priority, and 2013 saw more progress on this front than any of the previous six years. The House passed a version of ESEA requiring "evidence-based" programs for school reform, while the Senate bill encourages—and in some cases requires—student support services in the nation's lowest-performing schools. The Senate bill also funds competitive grants for schools and nonprofits to work together in providing a "continuum of supports," including integrated student supports and site coordinators. We believe the language in both bills vindicates the Communities In Schools model and reinforces our role as a national leader in dropout prevention.
- Grassroots In an effort to generate political pressure at the local level, Communities In Schools has made a concerted effort to energize a grassroots network that complements our state-level lobbying strategy. With a major online campaign and other recruiting efforts, we saw a 25 percent increase in grassroots support for 2013, as we close in on our goal of 4,000 activists.

OUR RESULTS

• Student Achievement – Nothing else matters if we are not fulfilling our mission of empowering students to stay in school and achieve in life. During the past school year, Communities In Schools provided support to 1.3 million students across 2,200 sites.



Of the 134,000 case-managed students receiving our most intensive, targeted interventions, 99 percent remained in school; 97 percent in K-11 were promoted; and 96 percent of eligible seniors graduated.

• Rigorous Research – Knowing that good results must be backed by good data, in 2013 Communities In Schools launched one of the largest studies of dropout prevention ever fielded in the United States. The study, conducted by MDRC, a nonprofit education and social policy research organization, includes two complementary evaluations. First, more than 2,000 students in three states are participating in a randomized controlled trial—the gold standard in social science research—to assess the impact of our case management services on the attendance,

behavior, course performance, promotion, dropout rates and graduation rates of individual students. At the same time, a cost study will examine resource allocation across our school sites to help establish the relationship between cost and outcomes.

• Organizational Excellence – Communities In Schools was recognized for sound business practices and financial transparency, earning a fourth consecutive 4-star rating from Charity Navigator as well as the Better Business Bureau's Wise Giving Alliance National Charity Seal. We continue to be recommended by Philanthropedia, a nonprofit that helps donors give more strategically, and recognized by the Social Impact 100 Index as a top-performing, evidence-based nonprofit.

"Communities In Schools makes a difference for our entire community."

-Monica Koechlein, President, Stamm Koechlein Family Foundation



KEY PARTNERSHIPS

In the business world, loyal customers are an indication that you're doing something right. At Communities In Schools, we're proud to have loyal partners who know our programs, see our results, and renew their support again and again. We take that as the ultimate compliment—and 2013 has been a very complimentary year, indeed:

- Five years after helping to establish and fund a \$25 million endowment for Communities In Schools,
 Elaine Wynn contributed another \$5 million for initiatives designed to take our proven model to scale.
 Her gift will allow significant investments in human capital through training and development; public engagement campaigns to increase awareness and knowledge of our successful model; and strategies for securing public and private resources to deliver high-quality support to every child in need in America.
 Mrs. Wynn has served as chair of Communities In Schools' national board of directors since 2007.
- In 2013, AT&T contributed \$5 million to support delivery of the Communities In Schools model to students across the nation. This support will help us accredit another 50 Communities In Schools affiliates, serving approximately 700,000 students; provide services to 25,000 students at risk of dropping out through Diplomas Now, a pioneering collaborative

- with City Year and Johns Hopkins University Talent Development; and connect more than 4,500 students in 30+ affiliates with AT&T employees through career exploration mentoring activities.
- The Edna McConnell Clark Foundation (EMCF) and the Social Innovation Fund, together with co-investors in the True North Fund, invested up to \$4.5 million in additional funds in Communities In Schools to support network growth, extend a randomized controlled trial study of the



Communities In Schools model for another year and help complete our \$75 million growth capital campaign. EMCF and the The Wallace Foundation were also joined by the Charles and Lynn Schusterman Family Foundation, which committed \$3 million over three years.

"The difference in a person's life is because of one special, caring adult. And ours have several with Communities In Schools."

-Susan Miles, Principal, Jane Edwards Elementary, Charleston, S.C.



COMMUNITIES IN SCHOOLS BY THE NUMBERS

During the 2012–2013 school year, Communities In Schools local affiliates delivered human, financial and community resources that helped young people stay in school and on track to brighter futures.



97%

of students were eligible for free or reduced-price lunch



80%

of students served were racial minorities



- 11,00C

community partner organizations benefited at-risk students



1.3 MILLION

students and their families were directly connected to essential resources



134,000

students received targeted case-management services



170.63

was the annual cost per student served



42,000

community volunteers donated their time



\$31 MILLION

worth of volunteer time was accrued



245,00C

parents, families and guardians participated in their children's education through opportunities provided by Communities In Schools



⁹ 2,200

schools and communitybased sites partnered with Communities In Schools

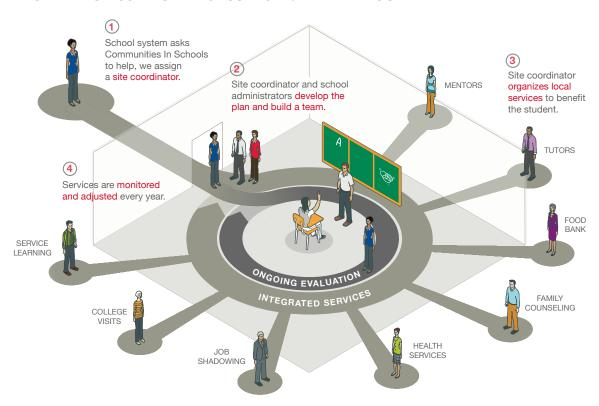


nonprofit and youth development professionals carried out the Communities In Schools mission



local affiliates operated in 26 states and the District of Columbia

CREATING A COMMUNITY OF SUPPORT: TAKE THE TOUR





Our case-managed students—those at greatest risk of dropping out—showed their will to succeed.

80%

met their suspension reduction goals

84%

met their academic improvement goals 86%

met their behavior improvement goals

97%

of students in K-11 were promoted to the next grade 70%

of graduates went on to some form of postsecondary education

99%

of monitored students receiving targeted interventions remained in school at the end of the 2012-2013 school year

75%

met their attendance improvement goals

96%

of eligible seniors graduated

FUNDING SOURCES

Public agencies on the federal, state and local levels invested substantial resources in Communities In Schools' evidence-based model of integrated student supports. Private sector donors and partners joined them with both cash contributions and in-kind donations of goods and services.

TYPES OF FUNDING

Dollar amounts for grants, cash donations, in-kind donations



Photo by Don Usner

GRANTS = **\$145,819,253**

CASH = **\$21,906,636**

IN-KIND = \$23,585,547

SOURCES OF FUNDING

Dollar amounts for public sector, private sector



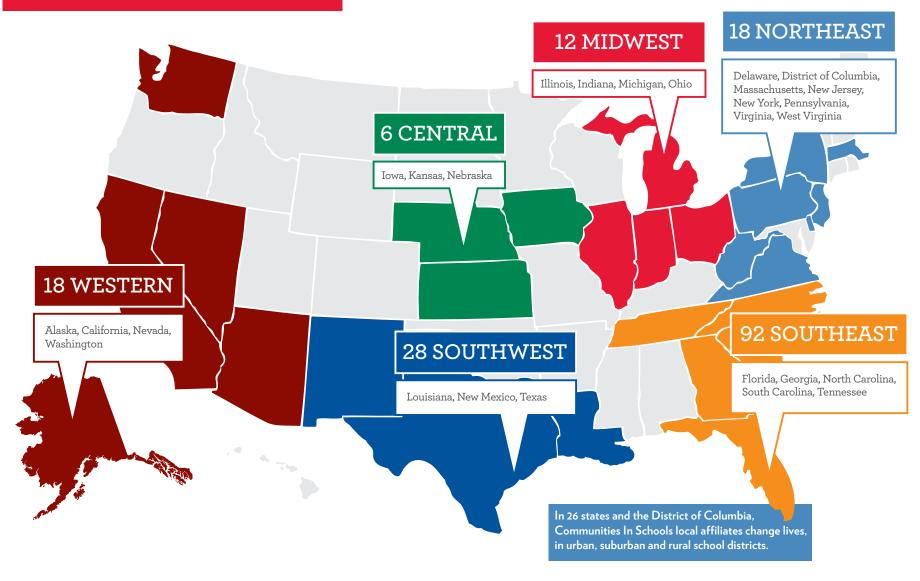
Photo by Claudia Faccone



PUBLIC = \$109,023,491 (57%)

PRIVATE = \$82,287,944 (43%)

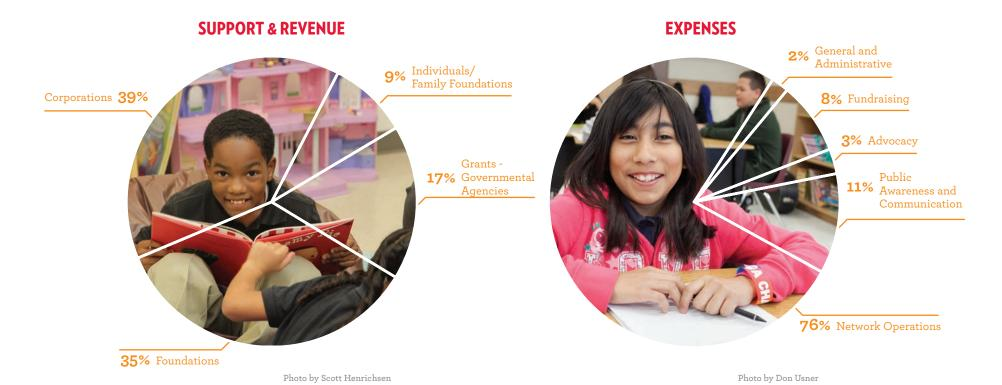
AFFILIATES MAP



For a complete list of Communities In Schools affiliates, please visit www.communitiesinschools.org/about/where

FISCAL YEAR 2013 FINANCIAL SNAPSHOT

In 2013, the Communities In Schools national office generated \$33.2 million in operating revenue and \$23.5 million in operating expenses. Approximately 90 percent of Communities In Schools' expenses went directly to program work supporting students, including our single largest expense of \$9.8 million invested back in the Communities In Schools network through grant-making to state offices and local affiliates.





Statement of Activities & Changes in Net Assets Year Ended September 30, 2013[^]

Statement of Financial Position Year Ended September 30, 2013[^]

ASSETS

Total Assets

SUPPORT & REVENUE

Contributions		Cash and Cash Equivalents
Foundations*	\$11,698,691	Cash Held for Restricted Purposes
Corporations	12,821,494	Investments
Individuals/Family Foundations	3,001,652	Pledges Receivable, net
Grants-Governmental Agencies	5,673,486	Government Grants Receivable
Other Revenue	73,743	Other Assets
Total Support and Revenue	\$33,269,066	Fixed Assets, net

EXPENSES

Program Services	
Advocacy	\$854,928
Public Awareness and Communication	2,532,297
Network Operations	17,945,175
Total Program Services	21,332,400
Supporting Services	
General and Administrative	400,186
Fundraising	1,833,127
Total Supporting Services	2,233,313
Total Expenses	\$23,565,713

Change in Net Assets from Operations	9,703,353
Investment Income (Loss), net	3,866,763
Contributions to Endowment	5,177,944
Change in Net Assets	18,748,060
Beginning Net Assets	35,786,163

Ending Net Assets \$54,534,223

LIABILITIES & NET ASSETS

Liabilities	
Accounts Payable and Accrued Liabilities	\$1,244,139
Deferred Rent	370,024
Total Liabilities	1,614,163
Net Assets	
Unrestricted	11,388,699
Temporarily Restricted	18,135,444
Permanently Restricted	25,010,080
Total Net Assets	54,534,223
Total Liabilities and Net Assets	\$56,148,386

\$8,393,036

13,043,967

674,857 1,878,364

1,001,138

\$56,148,386

128,123 31,028,901

[^]Communities In Schools fiscal year 2013 began October 1, 2012 and ended September 30, 2013.

^{*}Does not include family foundations.

FISCAL YEAR 2013 CONTRIBUTORS

HONOR SOCIETY

Anonymous

The Allwin Family

The Herb Alpert Foundation

Altria Group

AT&T

Robert H.B. Baldwin, Jr. and Margaret J. Sieck

The Bank of America Charitable Foundation

Bloomberg Philanthropies

Capital One

Anne Cox Chambers

Cisco

The Edna McConnell Clark Foundation

Costco

The Emerson Collective Education Fund

Gap Inc.

Hudson Group, Inc.

Jillian Manus

MetLife

Moss Foundation

John D. Nixon

Procter & Gamble

PepsiCo

Robertson Foundation

Charles and Lynn Schusterman Family Foundation

John Shaw

The Wallace Foundation

Elaine Wynn

Stephen Wynn

DEAN'S LIST

Robert H. B. Baldwin through the Geraldine R. Dodge Foundation

Jerry Breslauer

Raymond Chambers through The MCJ Amelior Foundation

John R. Ettinger

Leslie Fielden

Jane Gladstone

Daniel R. and Rhoda J. Glickman

Herzing Educational Foundation Ltd.

ICAP

Renu Jain

George and Janet Johnson

Michael J. Keeney

Michael Keithley

Linda and Philip Lader

Legg Mason

Rick McVey

Ron Meyer

Scott E. Mitchell and Daniel J. Cardinali

Moldaw Family Supporting Foundation 2 of the Jewish Community Endowment Fund

Dr. Quentin Regestein

Rick M. Rieder and Debra Leib

Alex T. Robertson

Susan and Richard Rogel

Manoj Saxena

Leonard and Lauren Stern

Jason G. and Donna E. Weiss

Sherrie and David Westin

The Wildflower Foundation, Inc.

CLASSROOM CHAMPIONS

Daniel H. Adler

Chris Allwin

Frantz Alphonse

Burt Bacharach

Kim Bang

Thomas M. Belk

Michael Bento

Janice and David S. Bigelow

Bridge Partners LLC

William and Sandy Brock

Reneé Brown

Tom Burke

Gary Chapman

Audrey Choi
Daniel Cleaves

Deirdre and Larry Cohen

Jason Cohen

James M. and Susan Cole

Sarah Crowder

Arleigh and Hector De Leon

Beth and Ronald I. Dozoretz

Erin Fede

Susan Fowler
The Fuller Family

Dr. and Mrs. Warren Gallemore

Annette Gantt

Joseph Gigliotti

Deborah Gulliver

Robert R. Hopper

Alan Jones and Ashley Garrett

Robert and Susan Labriola

Daniella Landau Robert Lanier

Simone and David Levinson

Mark Libenson

Eric Liu

Gil Mandelzis

Susan McCue

Kathleen M. McGrath

Kimberly Miller

William and Jean Milliken

Joseph Molluso

Debra Montanino and

Joan Sherman

Jonathan Montet

Douglas Neuse

Michael Newhouse

John Oliver (The Oliver

Group LLC)

Michael Parham

Pratish S. Patel

C. Gregg and Julie Petersmeyer

Edward W. Plaut

Virginia and Jonathan Powers

Charles Powis

William Rice

Beck and Lainey Rosenthal

Dana Sano in memory of

Tosh Sano

Brian Schartz

Elaine Scott Beatrice Shina

Carl Spatz

Elizabeth Steel

Bob Understein

Tom and Karen Vander Ark

Thomas Voute

Diane Warren

Paul Webster

Percy Wegmann

Linda Gale and Mark White

Ava D. Youngblood

Join us in giving young people the supports they need to stay in school. Your tax deductible donation will help create bright futures for the kids we serve.

NATIONAL BOARD DIRECTORS* |

Elaine Wynn (Chairman)

Director Wynn Resorts

William E. Milliken (Vice Chairman)

Founder Communities In Schools

Christopher F. Allwin

Vice President General Maritime Corporation

Robert H.B. Baldwin, Jr.

Vice Chairman Heartland Payment Systems

James Cox Chambers

Producer Field Hands Productions

Dan Domenech

Executive Director American Association of School Administrators

John R. Ettinger

CEO

The Helmsley Trust

Hon. Daniel Glickman

Executive Director The Aspen Institute Congressional Program Senior Fellow Bipartisan Policy Center

Rhoda Glickman

Senior Vice President for Business Services Empire State Development Corporation

Michael Keithley

Chief Information Officer Creative Artists Agency

Linda LeSourd Lader

President

Renaissance Institute

Jillian Manus

Founder

Manus Media & Literary Agency Inc. CEO and Co-Founder Broad Strategy, LLC

John Nixon

Executive Director, ICAP®

Michael Parham

Senior Vice President and General Counsel RealNetworks, Inc.

Jonathan G. Powers

Deputy Supervisor Town of Pound Ridge, N.Y.



Manoj Saxena

Managing Director The Entrepreneurs' Fund

Leonard Stern

Partner SS+K

Donna Weiss

Sherrie Rollins Westin

Executive Vice President Chief Marketing Officer Sesame Workshop

Linda Gale White

Former First Lady Texas

Ava Youngblood

CEO

Youngblood Executive Search

*Current as of publication date.

NATIONAL LEADERSHIP COUNCIL*

The National Leadership Council is a select group of prominent leaders who endorse the vision and goals of Communities In Schools; who make an annual donation to the national office; who are willing to help open doors to other sources of support; and who at times are asked to offer their guidance and counsel.

Daniel H. Adler

Founder and Principal Media Eagles

Andre Agassi

Founder

Andre Agassi Foundation for Education

Shaun Alexander

NFL Football Player, Author & Owner Shaun Alexander Enterprises

Dean Allen

Managing Director Riverside Capital

Dr. Paula Allen-Meares

Chancellor
University of Illinois at Chicago

Maria Allwin

Herb Alpert

Co-Founder
A&M Records

Frantz Alphonse

Managing Partner
APC Holdings, LLC

Wally Amos

Chairman and Co-Founder
Read It I.OUD!

Burt Bacharach

Ambassador Elizabeth Frawley Bagley

Robert H. B. Baldwin

Founding Chairman
Communities In Schools
National Office

Brian Becker

Co-Chief Executive Officer
BASE Entertainment

Marc Benioff

Chairman & Chief Executive Officer Salesforce.com

Janet Lea Berman

Wayne Berman

Senior Advisor for Global Government Affairs Blackstone Group

Geoffrey T. Boisi

Chairman and Chief
Executive Officer
Roundtable Investment Partners

Gerald Breslauer

Partner

Breslauer, Rutman & Anderson LLC

Senator William E. Brock

Sandy Brock

Janet H. Brown

Executive Director
Commission on Presidential
Debates

Reneé Brown

Chief of Basketball Operations and Player Relations WNBA

Stephen B. Burke

Chief Executive Officer
NBCUniversal and Executive
Vice President
Comcast Corporation

Russell J. Carpentieri

Co-Founder

Opus Advisory Group, LLC

Anne Cox Chambers

Chairman

Atlanta Newspapers

Raymond Chambers

Founder

The MCJ Amelior Foundation

Audrey Choi

Managing Director, Head, Global Sustainable Finance Morgan Stanley

Charles A. Clarkson

Founder and Chairman
The Clarkson Group

Roger J. Dow

President and CEO
U.S. Travel Association

Beth Dozoretz

Vice Chair
ValueOptions®

Ronald I. Dozoretz, M.D.

Chairman ValueOptions®

Millard Drexler

Chief Executive Officer and Chairman of the Board J. Crew

Joseph Durnford

Chief Executive Officer
JD Ford & Company

Leslie Fielden, Esq.

Lance Freed

President

Rondor Music International

Ann Gardner

Director

Communities In Schools of the Nation's Capital

John H. Gardner

President and Chief Executive Officer Buvermo Properties

Joseph Gigliotti

Chief Operating Officer & Chief Financial Officer Boston Provident, LP

Stefanie Graf

Founder

Children for Tomorrow

Roger W. Hobby

President

Wilmington Trust FSB, New England

J. Douglas Holladay

Founder
PathNorth

Robert R. Hopper

Senior Partner

Robert R. Hopper & Associates

Dr. Paul D. Houston

Author

President and Founding Partner
Center for Empowered Leadership

Thomas J. Hutchison, III

Principal

Hutchison Advisors, Inc.

Kevin Huvane

Managing Partner Creative Artists Agency

Shavar D. Jeffries

Associate Professor of Law Center for Social Justice, Seton Hall University School of Law

George H. Johnson

Founder & President Johnson Properties

Alan K. Jones

Managing Director, and Global Head Private Equity Group Morgan Stanley

Joyce Klein

Ken Kragen

President

Kragen & Company

Robert J. Labriola

Senior Vice President. Wealth Advisor Morgan Stanley

Daniella Landau

Founding Partner Hannegan Landau Poersch Advocacy

Simone Levinson

Vice Chairman Turnaround for Children, Inc.

Robert Light

Managing Partner and Head of Music Creative Artists Agency Eric Liu

Co-Founder Guiding Lights Network

Richard Lovett

President

Creative Artists Agency

Kerman Maddox

Managing Partner Dakota Communications

Peter A. Magowan

Director Caterpillar, Inc.

Joseph P. McCarthy

Senior Vice President and Chief Human Resources Officer United BioSource Corporation

Betsy McCormack

Retired WTA Tennis Professional

Susan McCue

President

Message Global LLC

William J. McEnroe

Managing Partner Fund Tax Services

The Honorable Rob McKenna

Former Washington State Attorney General

Ron Meyer

President and COO Universal Studios

Michael Milken

Co-Founder

Milken Family Foundation

Denny M. Miller

President

Denny Miller Associates

Jill Milliken

Vice President of Risk and Assistance Services Chartis/AIG

Sean Milliken

Head of Nonprofit Strategy eBay

Scott Ellis Mitchell

Attorney

Federal Aviation Administration

Michael Moe

Advisor **GSV** Advisors

Phyllis Moldaw

Jerry Moss

Chairman ALMO Sounds, Inc.

Gwendolyn Adams Norton

Trustee

Spellman College

Jack L. Oliver, III

Senior Policy Advisor Bryan Cave LLP, Barclay's Capital

Michael Olshan

Chairman, Managing Partner O-CAP Management L.P.

Pratish Patel

Mark C. Percv

Principal

Next Generation Strategies, LLC

Richard Plepler

Chief Executive Officer

HBO

Joseph P. Portera

Executive Vice President and Chief Operating Officer, Eastern and Canadian Divisions Chief Diversity Officer Costco Wholesale Corp.

Thomas Reed

Director, Office of Communications Business Opportunities

Federal Communications

Commission

Vanessa Reed

Trial Attorney Department of Justice

Rick Rieder

Managing Director BlackRock

David S. Robbins

Partner K&I. Gates

Alex T. Robertson

Managing Partner Tiger Management, LLC

Julian Robertson

Chairman

Tiger Management, LLC

Richard Rogel

President & CEO Tomay, Inc.

Susan Rogel

E. Robert Roskind

Chairman

Lexington Corporate Properties

Trust

Christopher M. Schroeder

John C. Shaw

Managing Director and

Co-Founder

Resource Holdings Ltd.

Russell Simmons

Chairman and CEO Rush Communications

Jim Sinegal

Co-Founder and Director Costco Wholesale Corp.

Nathan Troutman

President

Troutman Investment

Management

Bob Understein Business Development Manager RSM McGladrey, Inc.

Tom Vander Ark

CEO

Getting Smart

Happy Walters

Co-Chief Operating Officer

Relativity Media

William H. Walton, III

Managing Member Rockpoint Group, LLC

Jason Weiss

Owner

Terrapin Palisades Ventures, LLC

Stephen A. Wynn

Chairman and CEO

Wvnn Resorts

Jim Youngren

Chairman, Board of Directors Long Live the Kings

^{*}Current as of publication date.

STATE OFFICES AND LOCAL AFFILIATES

State*	Total Students Served	Number of Students Receiving Level 1 Services	Number of Students Receiving Level 2 Services	Number of Schools Served	Total Number of Local Affiliates	Accredited Affiliates	Developing and Operational Affiliates/ Strategic Initiatives**
ALASKA	1,998	1,871	127	5	1	-	CIS of Juneau
CALIFORNIA	15,179	12,743	2,436	13	3	CIS of Los Angeles	CIS of the Peninsula CIS of the San Fernando Valley and Greater Los Angeles
D.C.	1,712	1,479	233	5	1	CIS of the Nation's Capital	-
CIS OF DELAWARE*	3,808	3,185	623	11	1	CIS of Wilmington	-
CIS OF FLORIDA*	48,173	42,288	5,885	77	11	CIS of Jacksonville CIS of Miami CIS of Nassau County CIS of Northeast Florida CIS of Okeechobee CIS of Palm Beach County	CIS of Hernando County CIS of Bradford County CIS of Gadsden County CIS of Leon County CIS of St. Johns County
CIS GEORGIA*	122,277	112,576	9,701	198	40	CIS of Athens (Family Connection Partnership) CIS of Burke County (Community Partnership) CIS of Candler County CIS of Catoosa County CIS of Dodge County (Dodge Connection) CS of Fitzgerald/Ben Hill County CIS of Glynn County CIS of Hart County CIS of Hart County CIS of Marietta/Cobb County CIS of Milledgeville/Baldwin County CIS of Turner County CIS of Turner County CIS of Walton County	CIS of Albany/Dougherty County CIS of Atlanta CIS of Augusta-Richmond County CIS of Barrow County (Family Connection) CIS of Berrien County (Berrien County Collaborative) CIS of Bulloch County CIS of Carrollton City and Carroll County CIS of Central Georgia CIS of Cochran & Bleckley County & Family Connection Community Partnership CIS of Douglas County CIS of Effingham County CIS of Glascock County (Glascock Action Partners) CIS of Hancock County CIS of Harris County CIS of Henry County CIS of Jefferson County (SHIPS for YOUTH) CIS of Jenkins County (Family Enrichment Center) CIS of McDuffle County (Partners for Success, Inc.) CIS of Savannah/Chatham County CIS of Screven County (Community Collaborative)

^{*}State office present **Site operated out of the national office or state office NR—Operating but no data reported

Level 1 Services—Widely accessible services offered to any student at a Communities In Schools partner school. Level 2 Services—Targeted and sustained interventions for students with specific needs.

State*	Total Students Served	Number of Students Receiving Level 1 Services	Number of Students Receiving Level 2 Services	Number of Schools Served	Total Number of Local Affiliates	Accredited Affiliates	Developing and Operational Affiliates/ Strategic Initiatives**
							CIS of Stephens County (Partners for Success, Inc.) CIS of Sumter County CIS of Troup County CIS of Warren County (Family Connection) CIS of Washington County CIS of Wilkes County
ILLINOIS	77,281	76,584	697	207	2	-	CIS of Aurora CIS of Chicago
INDIANA*	15,767	13,986	1,781	40	3	CIS of Clark County CIS of Lake County CIS of Wayne County	-
CIS OF IOWA*	NR	NR	NR	NR	0	-	-
CIS OF KANSAS*	27,493	24,916	2,577	37	5	CIS of Grant County CIS of Ottawa CIS of Wichita/Sedgwick County	CIS of Northeast Kansas CIS of Southwest Kansas
LOUISIANA	4,871	3,448	1,423	14	1	CIS of Greater New Orleans	East Baton Rouge-Diplomas Now
MASSACHUSETTS	1,758	1,662	96	3	0	-	Boston-Diplomas Now
CIS OF MICHIGAN*	22,616	20,284	2,332	58	6	CIS of Kalamazoo CIS of Lenawee County CIS of Mancelona CIS of the Tecumseh Area	CIS of Detroit CIS of Ottawa County
NEBRASKA	2,915	2,691	224	10	1	-	CIS of Omaha
CIS OF NEVADA*	23,261	21,555	1,706	25	2	CIS of Northeastern Nevada CIS of Southern Nevada	-
CIS OF NEW JERSEY*	NR	NR	NR	NR	3	-	CIS of Cumberland County CIS of Newark CIS of Passaic
CIS OF NEW MEXICO*	906	906	0	2	0	-	-
NEW YORK	1,195	966	229	3	0	-	New York City-Diplomas Now
CIS OF NORTH CAROLINA*	215,697	196,558	19,139	44 1	37	CIS of Brunswick County CIS of Buncombe County (Children First) CIS of Caldwell County CIS of Cape Fear CIS of Carteret County CIS of Charlotte-Mecklenburg CIS of Clay County CIS of Cleveland County CIS of Cloveland County CIS of Durham CIS of Gaston County CIS of High Point CIS of Lee County CIS of Lexington/Davidson County CIS of Lincoln County CIS of Lincoln County	CIS of Cabarrus County CIS of Forsyth County CIS of Greater Greensboro CIS of Hertford CIS of Mitchell County CIS of Orange County CIS of Richmond County CIS of Richmond County CIS of Rotherford County CIS of Scotland County CIS of Scotland County CIS of the Great Smoky Mountains CIS of Wilson County

^{*}State office present **Site operated out of the national office or state office NR—Operating but no data reported

Level 1 Services—Widely accessible services offered to any student at a Communities In Schools partner school. Level 2 Services—Targeted and sustained interventions for students with specific needs.

State*	Total Students Served	Number of Students Receiving Level 1 Services	Number of Students Receiving Level 2 Services	Number of Schools Served	Total Number of Local Affiliates	Accredited Affiliates	Developing and Operational Affiliates/ Strategic Initiatives**
CIS OF NORTH CAROLINA*	215,697	196,558	19,139	441	37	CIS of Montgomery County CIS of Moore County CIS of Randolph County CIS of Robeson County CIS of Rocky Mount Region CIS of Rowan County CIS of Thomasville CIS of Wake County CIS of Wayne County CIS of Wayne County	
OHIO	8,279	7,537	742	24	1	CIS of Central Ohio	-
CIS OF PENNSYLVANIA*	19,241	15,299	3,942	78	6	CIS of Philadelphia CIS of Pittsburgh–Allegheny County CIS of the Laurel Highlands CIS of the Lehigh Valley	CIS of Southwest Pennsylvania CIS of the Capital Region
CIS OF SOUTH CAROLINA*	24,307	21,597	2,710	48	4	CIS of Greenville County CIS of the Charleston Area CIS of the Midlands	CIS of Chester County
CIS OF TENNESSEE*	663	536	127	3	0	-	-
TEXAS EDUCATION AGENCY*	595,744	527,151	68,593	733	27	CIS of Baytown CIS of Cameron County CIS of Central Texas CIS of El Paso CIS of Galveston CIS of Greater Central Texas CIS of Houston CIS of North Texas CIS of San Antonio CIS of South Central Texas CIS of the Bay Area CIS of the Heart of Texas CIS of the South Plains	CIS of Brazoria County CIS of Dallas Region CIS of East Texas and Deep East Texas, Inc. CIS of Greater Tarrant County CIS of Hidalgo County CIS of Northeast Texas CIS of Southeast Harris County CIS of Southeast Texas CIS of the Big Country CIS of the Golden Crescent CIS of the Greater Wichita Falls Area CIS of the Permian Basin
CIS OF VIRGINIA*	17,392	13,553	3,839	37	5	CIS of Chesterfield CIS of Richmond	CIS of Hampton Roads CIS of Northern Virginia CIS of Southwest Virginia
CIS OF WASHINGTON*	58,155	54,067	4,088	158	12	CIS of Auburn CIS of Lakewood CIS of Peninsula CIS of Renton CIS of Seattle CIS of Spokane County CIS of Tacoma	CIS of Federal Way CIS of Kent CIS of Orting CIS of Puyallup CIS of Whatcom County
WEST VIRGINIA	3,075	2,542	533	11	2	-	CIS of Cabell County CIS of Greenbrier County

^{*}State office present **Site operated out of the national office or state office NR—Operating but no data reported

Level 1 Services—Widely accessible services offered to any student at a Communities In Schools partner school. Level 2 Services—Targeted and sustained interventions for students with specific needs.

A MESSAGE FROM THE FOUNDER, BILL MILLIKEN

At Communities In Schools, our annual report is a little different than the number-crunching reports demanded by Wall Street. Instead of shareholders looking for a profit, we have stakeholders who are fully invested in our mission of helping young people succeed in school and in life. Thanks to those stakeholders, we have had a great year, but we still have a long way to go before resting on our laurels.

Back in the 1970s, when my friends and I began establishing our street academies in Harlem, we had a vision of something bigger. We saw that kids had lost their traditional safety net because their communities had been slowly pulled apart by bad policies and bad choices that accumulated over the years. The problems hadn't developed overnight, and neither would the solutions, we realized. Instead of starting just another program, we had a long-term vision of breaking down silos and using schools as a hub for bringing people together.

Nearly four decades later, we still haven't fully realized that goal. We're getting closer, as you can see from the preceding pages, but there are millions of kids still beyond our reach, still without the safety net that a strong community can provide.

Do I find that discouraging? Not at all. When I first testified on Capitol Hill 40 years ago, at a time when riots were tearing our cities apart, a lawmaker asked me what needed to change. My reply: "I would change our constant hunger for change." Whether it's consumers or crusaders, too many Americans demand change every two, three or four years. But I've always believed that true, lasting change doesn't happen in such a short timeframe. Five-year plans are absolutely necessary, but I'm more concerned with our 100-year vision, ensuring that we're building something we can hand off to the next generation.

Communities In Schools is an organization built on relationships—with kids, communities, policymakers, board members, etc.—and these relationships take time to develop. Too often we view relationships as a kind of transaction, but those relationships never last. Instead, the most successful relationships are the ones built over time through effort, intention, goodwill, forgiveness and hope.

As I look over the accomplishments of the past year, I see a series of developing relationships that will set us up for even greater success in the future. With these relationships as our foundation, I believe the next 10 years could be our most exciting yet.



Photo by William Waybourn

Because more and more Americans are waking up to the dangers of the expanding gap between rich and poor, I anticipate a growing demand for proven solutions—and Communities In Schools has been proving its model for decades.

So, how are we doing with that 100-year vision? Under the leadership of Dan Cardinali and our outstanding board, I believe we will continue to effectively move the needle on the dropout problem. We're closer than we've ever been to reaching our twin goals of institutionalizing a site coordinator in every school and incentivizing people to work together rather than working in silos.

In other words, even though this has been an excellent year for Communities In Schools, I believe the biggest developments are yet to come.



Communities In Schools National Office 2345 Crystal Drive, Suite 801, Arlington, VA 22202 800-CIS-4KIDS (800-247-4543) www.communitiesinschools.org





@cisnational



f facebook.com/communitiesinschools

Acknowledgments

Writer

Robert Jones PenPoint Group LLC

Editor/Production Manager

Maureen Salamat Publications Director Communities In Schools

Designer

GRAPHEK Design Studio

Printer

GraphTec

All of the young people pictured in this publication are students served by Communities In Schools.

"Communities In Schools makes sure children who come to school with less don't get less out of school. They're an amazing partner."

-Dr. Heath Morrison, Superintendent, Charlotte-Mecklenburg Schools, N.C.









